KELLER INDEPENDENT SCHOOL DISTRICT



Citizen's Bond Advisory Committee Meeting

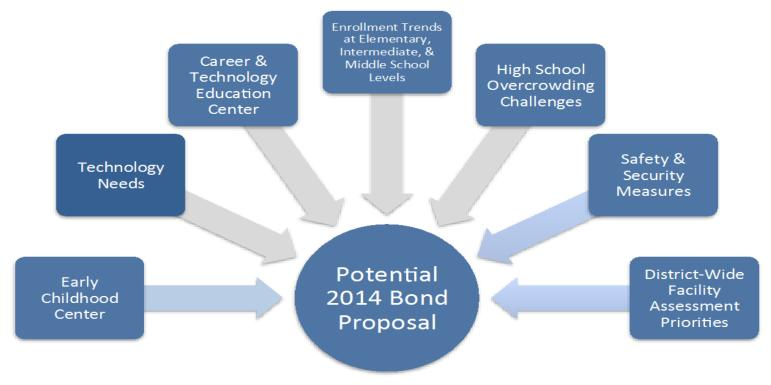
Review of Current Considerations for Potential Bond Proposal

June 10, 2014



Keller Independent School District

District Facility Needs



Prioritization Process for the Administration & CBAC



The "Conceptual Idea" -

- Re-purposing of South Keller Intermediate School
- Proposing to convert Indian Springs MS to a 5th through 8th Grade Campus
- Proposing the Keller High School Feeder Pattern and High School Attendance Boundary to be all areas East of Highway 377.
- Adjusting the Elementary Feeder Patterns for Freedom and Bluebonnet
- Potential Benefit of Consistent Feeder Patterns and Efficient Utilization of Existing Facilities.

Community Forums –

Locations and Dates –

Keller HS – May 15th Central HS – May 22nd Timber Creek HS – May 27th Fossil Ridge HS – May 28th

The "Conceptual Idea" Community Forum Feedback -

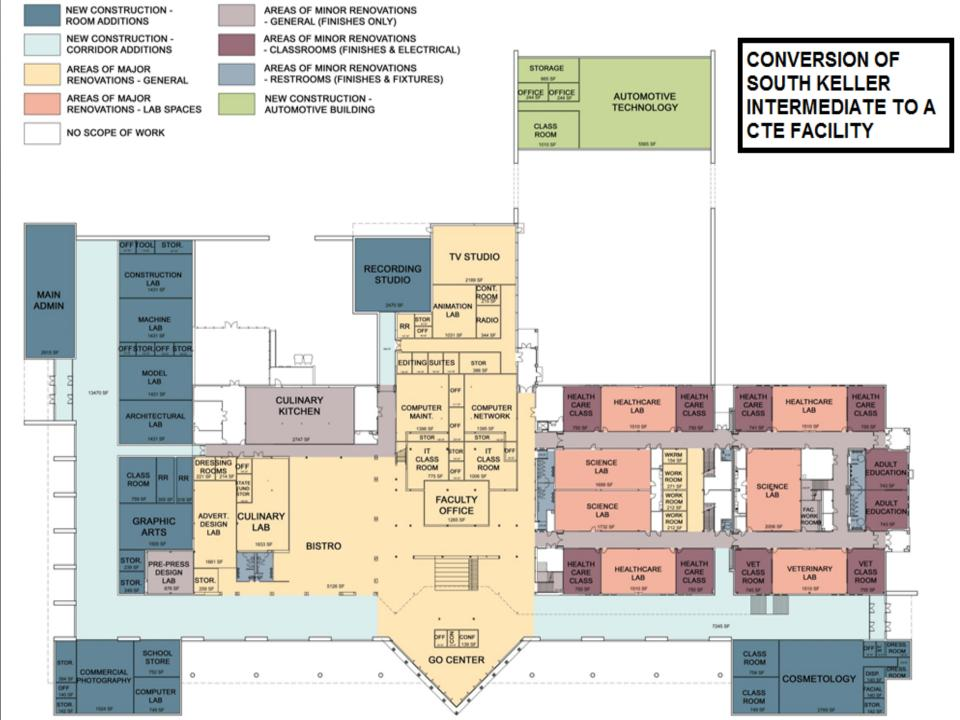
- Several Hundred have attended and participated in the Forums
- The on-line version of the presentation has also been available and the public has been encouraged to provide feedback on "Your Voice Matters".

Feedback to date:

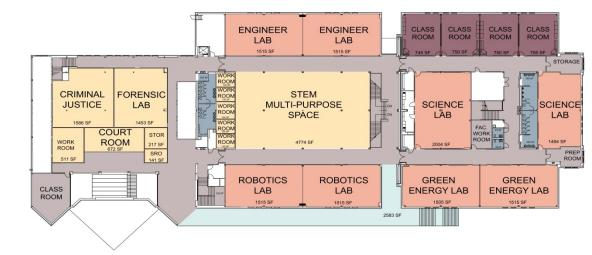
- Importance of communicating and educating our community on the benefits of the Career & Technology programs and the number of students involved with those programs.
- Expressed concerns with that many student attending Keller High School & Indian Springs Middle School and what improvements would be possible at those campuses.
- Questions related to the schedule & transition process for the proposed moves.



- Original Concept/ Plan Option A
 - Conversion of South Keller Intermediate into the District's CTE Facility
 - 130,000 Square Feet of Existing Renovation & 56,000 Square Feet of New Construction
 - Total Square Footage of Proposed Facility 186,000 Square Feet & Site improvements for circulation and providing additional parking. Project Estimate Range (32 Million to 36 Million)
 - Classroom and Core Facility Additions onto Indian Springs Middle School (Enrollment)
 - 24,000 Square Feet of Building Additions and Renovation of Existing facility to accommodate Grade differentials
 - Projected Estimate Range (8 Million to 10 Million)
 - Classroom Addition onto Bear Creek Intermediate (Enrollment)
 - 12,000 Square Feet of Building Addition (Classroom Space) & Improvements to Paving & Parking Lots
 - Projected Estimate Range (4 Million to 7 Million)



| NEW CONSTRUCTION - ROOM ADDITIONS | AREAS OF MINOR RENOVATIONS - GENERAL (FINISHES ONLY) |
|--|---|
| NEW CONSTRUCTION - CORRIDOR ADDITIONS | AREAS OF MINOR RENOVATIONS - CLASSROOMS (FINISHES & ELECTRICAL) |
| AREAS OF MAJOR RENOVATIONS - GENERAL | AREAS OF MINOR RENOVATIONS - RESTROOMS (FINISHES & FIXTURES) |
| AREAS OF MAJOR RENOVATIONS - LAB SPACES | NEW CONSTRUCTION - AUTOMOTIVE BUILDING |
| NO SCOPE OF WORK | |



- Original Concept/ Plan Option A
 - Building Addition and Renovation of Keller High School (Enrollment)
 - 100,000 Square Feet of Existing Renovations & 38,000 Square Feet of New Construction (Building Additions)
 - Goals Include improving Security, Circulation, Function Distribution of Instructional Program Space (Example Improving Fine Arts Areas)
 - Project Estimate Range (22 Million to 25 Million)
 - New 5th through 8 Grade Campus in Southwestern Portion of District
 - 172,000 Square Feet of New Construction. Project Estimate Range (40 Million)
 - Elementary No. 23 Facility
 - 82,000 Square Feet of New Construction. Project Estimate Range (19 Million)
 - Early Learning Center Facility
 - 56,000 Square Feet of New Construction. Project Estimate Range (13 Million)



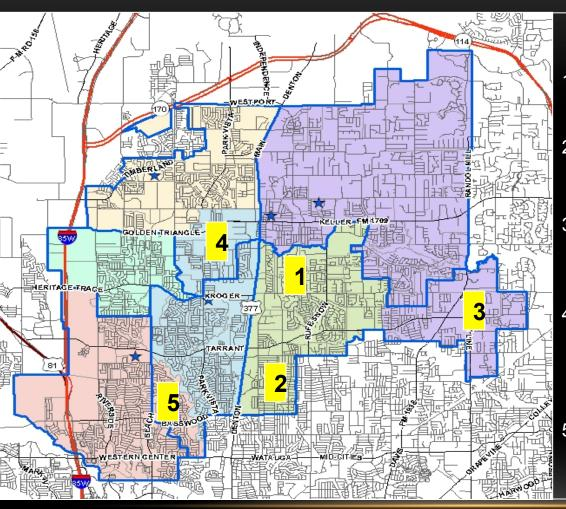
- Original Concept/ Plan Option A
 - Safety & Technology Infrastructure Projects
 - Secure Entry Vestibule (2.8 Million) & Camera Replacement (2.5 Million) Projects
 - Technology Network and Fiber Projects (8.5 Million)
 - Project Estimate Range (13 to 14 Million)
- Potential Recommendation from Administration and CBAC to allocate certain amount of funds to incorporate Mechanical, Electrical, and HVAC priority projects in yearly budget over the next 3 Years.

Total Potential Estimate of Option A – 164 Million



KELLER INDEPENDENT SCHOOL DISTRICT

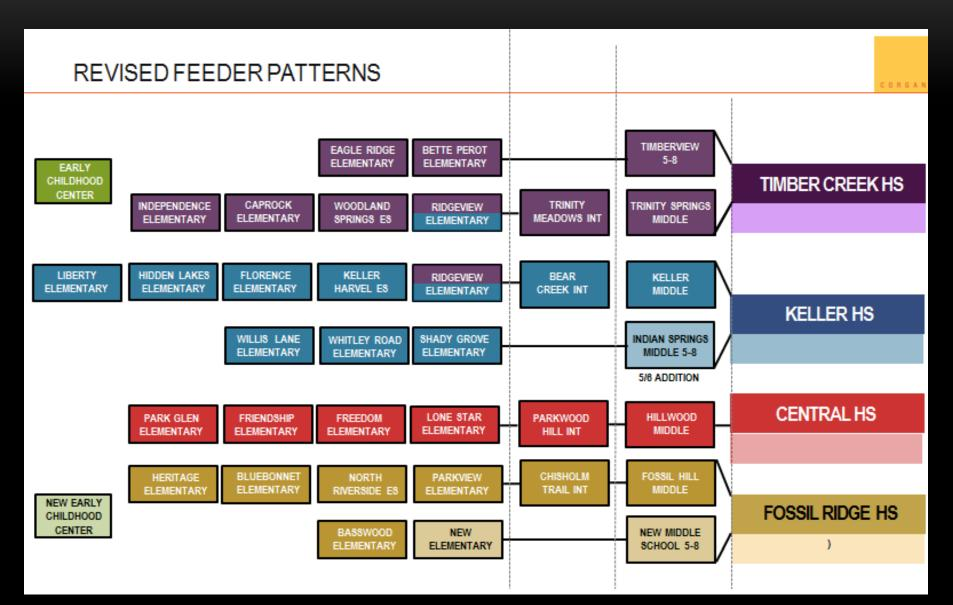
BOND PROPOSAL DEVELOPMENT



Concept Plan A

- Move Willis Lane area from Central High School to Keller High School
- Move Whitley Road Elementary from Central High School to Keller High School
- Move Liberty Elementary from SKI and ISMS to Bear Creek Intermediate and Keller MS
- Move remaining portion of the Freedom Elementary Zone from TMIS, TSMS, and TCHS into PHIS, HMS, and Central HS.
- 5. Move Bluebonnet Elementary from Parkwood Hill IS & Hillwood MS to Chisholm Trail IS & Fossil Hill MS



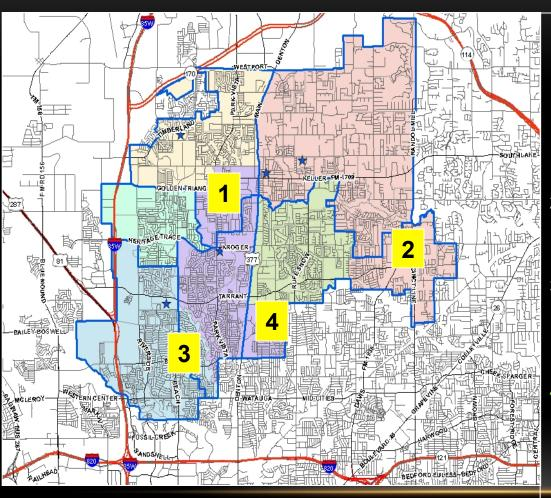




| Intermediate School Campuses - Conceptual Plan A | | | | | | | | | | CONCEPT A OPTION | | |
|--|------|------|----------|----------|---------|-----------|-----------|------|------|------------------|------|---|
| | | | | | | | | | | | | CONCEPT A OPTION |
| INTERMEDIATE - A | 2013 | 2014 | 2015 | 2016 | 2017 | 2018 | 2019 | 2020 | 2021 | 2022 | 2023 | Noveladian Carina |
| BEAR CREEK | 950 | 945 | 993 | 978 | 906 | 872 | 872 | 901 | 931 | 952 | 969 | New Indian Springs |
| CHISHOLM TRAIL | 1086 | 1110 | 1187 | 1199 | 1228 | 1275 | 1318 | 1330 | 1343 | 1365 | 1398 | Middle School |
| PARKWOOD HILL | 1017 | 1021 | 1058 | 1026 | 1003 | 1025 | 1039 | 1044 | 1048 | 1057 | 1050 | 5 th – 8 th Grade |
| SOUTH KELLER | 638 | 607 | 632 | 624 | 629 | 612 | 578 | 585 | 605 | 615 | 625 | Campus: |
| TIMBERVIEW | 530 | 570 | 618 | 621 | 599 | 605 | 621 | 624 | 619 | 627 | 625 | |
| TRINITY MEADOWS | 865 | 878 | 889 | 897 | 906 | 952 | 978 | 1000 | 1033 | 1058 | 1075 | 2014 – 1,293 Students |
| | | | | | | | | | | | | 2015 – 1,267 Students |
| | | | Middle : | School C | ampuses | s - Conce | ptual Pla | n A | | | | 2013 – 1,207 3100001113 |
| MIDDLE SCHOOL - A | 2013 | 2014 | 2015 | 2016 | 2017 | 2018 | 2019 | 2020 | 2021 | 2022 | 2023 | 2016 – 1,233 Students |
| FOSSIL HILL MIDDLE SCHOOL | 1283 | 1270 | 1168 | 1201 | 1276 | 1285 | 1317 | 1366 | 1413 | 1424 | 1429 | |
| HILLWOOD MIDDLE SCHOOL | 1103 | 1053 | 1021 | 1056 | 1094 | 1060 | 1036 | 1052 | 1071 | 1082 | 1089 | |
| INDIAN SPRINGS MS | 691 | 686 | 635 | 609 | 642 | 632 | 637 | 623 | 591 | 599 | 618 | Keller High School |
| KELLER MIDDLE SCHOOL | 1002 | 1025 | 999 | 981 | 1024 | 1010 | 935 | 907 | 905 | 926 | 963 | 2014 – 3,343 Students |
| TIMBERVIEW MIDDLE SCHOOL | 547 | 574 | 566 | 587 | 634 | 642 | 614 | 619 | 644 | 641 | 637 | 2014 – 3,343 3100E1113 |
| TRINITY SPRINGS MS | 847 | 884 | 910 | 927 | 948 | 959 | 958 | 981 | 1012 | 1051 | 1072 | 2015 – 3,372 Students |
| | | | | | | | | | | | | |
| | | | | | | | | | | | | 2016 – 3,368 Students |
| HIGH SCHOOL - A | 2013 | 2014 | 2015 | 2016 | 2017 | 2018 | 2019 | 2020 | 2021 | 2022 | 2023 | |
| CENTRAL HIGH SCHOOL | 2097 | 2181 | 2186 | 2190 | 2146 | 2147 | 2158 | 2159 | 2187 | 2155 | 2136 | |
| FOSSIL RIDGE HIGH SCHOOL | 2259 | 2281 | 2385 | 2423 | 2405 | 2426 | 2408 | 2444 | 2526 | 2596 | 2657 | |
| KELLER HIGH SCHOOL | 3322 | 3343 | 3372 | 3368 | 3317 | 3283 | 3296 | 3254 | 3241 | 3187 | 3111 | |
| TIMBER CREEK HIGH SCHOOL | 2515 | 2596 | 2689 | 2732 | 2764 | 2828 | 2897 | 2944 | 2986 | 3027 | 3060 | |



Feedback Related to Enrollment Numbers being too High...



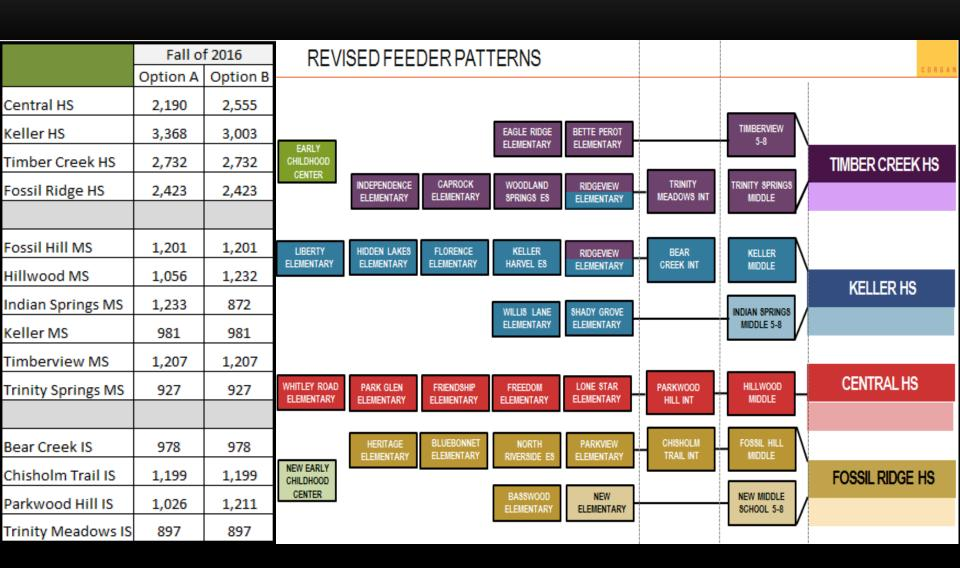
Concept Plan B

- Move remaining portion of the Freedom Elementary Zone from Trinity Meadows IS & Trinity Springs to Parkwood Hill Intermediate & Hillwood MS, and Central High School
- 2. Move Liberty Elementary from South Keller Intermediate & Indian Springs MS to Bear Creek Intermediate & Keller Middle School
- Move Bluebonnet Elementary from Parkwood Hill Intermediate & Hillwood MS to Chisholm Trail Intermediate and Fossil Hill Middle School
- 4. Move Whitley Road Elementary from South Keller Intermediate and Indian Springs MS to Parkwood Hill Intermediate & Hillwood MS



| Intermediate School Campuses - Conceptual Plan B | | | | | | | | | | | | |
|--|------|------|----------|----------|---------|-----------|-----------|------|------|------|------|---|
| | | | | | | | | | | | | CONCEPT B OPTION - |
| INTERMEDIATE - B | 2013 | 2014 | 2015 | 2016 | 2017 | 2018 | 2019 | 2020 | 2021 | 2022 | 2023 | |
| BEAR CREEK | 950 | 945 | 993 | 978 | 906 | 872 | 872 | 901 | 931 | 952 | 969 | New Indian Springs |
| CHISHOLM TRAIL | 1086 | 1110 | 1187 | 1199 | 1228 | 1275 | 1318 | 1330 | 1343 | 1365 | 1398 | Middle School |
| PARKWOOD HILL | 1206 | 1201 | 1244 | 1211 | 1189 | 1206 | 1209 | 1215 | 1223 | 1239 | 1236 | 5 th – 8 th Grade |
| SOUTH KELLER | 449 | 427 | 446 | 439 | 443 | 431 | 408 | 414 | 430 | 433 | 439 | Campus: |
| TIMBERVIEW | 530 | 570 | 618 | 621 | 599 | 605 | 621 | 624 | 619 | 627 | 625 | |
| TRINITY MEADOWS | 865 | 878 | 889 | 897 | 906 | 952 | 978 | 1000 | 1033 | 1058 | 1075 | 2014 - 915 Students |
| | | | | | | | | | | | | 0015 007 Charles |
| | | | Middle 5 | School C | ampuses | s - Conce | ptual Pla | ın B | | | | 2015 – 897 Students |
| MIDDLE SCHOOL - B | 2013 | 2014 | 2015 | 2016 | 2017 | 2018 | 2019 | 2020 | 2021 | 2022 | 2023 | 2016 – 872 Students |
| FOSSIL HILL | 1283 | 1270 | 1168 | 1201 | 1276 | 1285 | 1317 | 1366 | 1413 | 1424 | 1429 | |
| HILLWOOD | 1304 | 1251 | 1205 | 1232 | 1278 | 1240 | 1217 | 1229 | 1240 | 1255 | 1267 | |
| INDIAN SPRINGS | 490 | 488 | 451 | 433 | 458 | 452 | 456 | 446 | 422 | 426 | 440 | Keller High School |
| KELLER | 1002 | 1025 | 999 | 981 | 1024 | 1010 | 935 | 907 | 905 | 926 | 963 | 00000 |
| TIMBERVIEW | 547 | 574 | 566 | 587 | 634 | 642 | 614 | 619 | 644 | 641 | 637 | 2014 – 2,980 Students |
| TRINITY SPRINGS | 847 | 884 | 910 | 927 | 948 | 959 | 958 | 981 | 1012 | 1051 | 1072 | 2015 – 3,009 Students |
| | | | | | | | | | | | | |
| | | | | | | | | | | | | 2016 – 3,003 Students |
| HIGH SCHOOL - B | 2013 | 2014 | 2015 | 2016 | 2017 | 2018 | 2019 | 2020 | 2021 | 2022 | 2023 | |
| CENTRAL HIGH SCHOOL | 2448 | 2544 | 2549 | 2555 | 2502 | 2504 | 2517 | 2519 | 2548 | 2509 | 2487 | |
| FOSSIL RIDGE HIGH SCHOOL | 2259 | 2281 | 2385 | 2423 | 2405 | 2426 | 2408 | 2444 | 2526 | 2596 | 2657 | |
| KELLER HIGH SCHOOL | 2971 | 2980 | 3009 | 3003 | 2961 | 2926 | 2937 | 2894 | 2880 | 2833 | 2760 | |
| TIMBER CREEK HS | 2515 | 2596 | 2689 | 2732 | 2764 | 2828 | 2897 | 2944 | 2986 | 3027 | 3060 | |







- Revisions to Original Concept/ Plan Option B
 - Conversion of South Keller Intermediate into the District's CTE Facility
 - 130,000 Square Feet of Existing Renovation & 56,000 Square Feet of New Construction
 - Total Square Footage of Proposed Facility 186,000 Square Feet & Site improvements for circulation and providing additional parking. Project Estimate Range (32 Million to 36 Million)
 - Minor Renovations to Indian Springs Middle School (Enrollment)
 - Renovations to Existing facility to accommodate Grade differentials
 - Projected Estimate Range (\$800,000)
 - Classroom Addition onto Bear Creek Intermediate (Enrollment)
 - 12,000 Square Feet of Building Addition (Classroom Space) & Improvements to Paving & Parking Lots
 - Projected Estimate Range (4 Million to 7 Million)

- Revisions to Original Concept/ Plan Option B
 - Building Addition and Renovation of Keller High School (Enrollment)
 - 100,000 Square Feet of Existing Renovations & 14,000 Square Feet of New Construction (Building Additions)
 - Goals Include improving Security, Circulation, Function Distribution of Instructional Program Space (Example Improving Fine Arts Areas)
 - Project Estimate Range (18 Million to 21 Million)
 - Building Addition and Renovations to Parkwood Hill Intermediate & Hillwood Middle School
 - 34,000 Square Feet of New Construction(Building Additions). Security Entry Vestibule Renovations at Parkwood Hill Intermediate. Project Estimate Range (12 Million)
 - New 5th through 8 Grade Campus in Southwestern Portion of District
 - 172,000 Square Feet of New Construction. Project Estimate Range (40 Million)
 - Elementary No. 23 Facility
 - 82,000 Square Feet of New Construction. Project Estimate Range (19 Million)



- Revisions to Original Concept/ Plan Option B
 - Early Learning Center Facility
 - 56,000 Square Feet of New Construction. Project Estimate Range (13 Million)
 - Safety & Technology Infrastructure Projects
 - Secure Entry Vestibule (2.8 Million) & Camera Replacement (2.5 Million) Projects
 - Technology Network and Fiber Projects (8.5 Million)
 - Project Estimate Range (13 to 14 Million)
 - Potential Recommendation from Administration and CBAC to allocate certain amount of funds to incorporate Mechanical, Electrical, and HVAC priority projects in yearly budget over the next 3 Years.

Total Potential Estimate of Option B – 163 Million



There are just too many moving parts to this plan...



- Option C
 - Building a New CTE Facility on Golden Triangle
 - 190,000 Square Feet of New Construction
 - Construction of Utilities, Paving, and Site Improvements
 - Project Estimate Range (48 to 50 Million)
 - Elementary No. 23 Facility
 - 82,000 Square Feet of New Construction. Project Estimate Range (19 Million)
 - Early Learning Center Facility
 - 56,000 Square Feet of New Construction. Project Estimate Range (13 Million)
 - Building Addition and Renovations to Chisholm Trail Intermediate & Fossil Hill Middle School
 - 28,000 Square Ft. Renov. of Existing Square Feet and 48,000 Sq. Ft. of New Construction(Building Additions).
 Security Entry Vestibule Renovations at Chisholm Trail IS. Project Estimate Range (15 to17 Million)

- Option C
 - Building Addition and Renovation of Keller High School (Enrollment)
 - 100,000 Square Feet of Existing Renovations & 14,000 Square Feet of New Construction (Building Additions)
 - Goals Include improving Security, Circulation, Function Distribution of Instructional Program Space (Example Improving Fine Arts Areas)
 - Project Estimate Range (18 Million to 21 Million)
 - Safety & Technology Infrastructure Projects
 - Secure Entry Vestibule (2.8 Million) & Cameras Replacement (2.5 Million), Network & Fiber Projects (8.5 Million)
 - Project Estimate Range (13 to 14 Million)
 - District-Wide Capital Improvement Projects & Major Equipment Replacement (21 Million)
 - Replacement of Major Mechanical Systems and Updating Electrical Systems and Panels at older Buildings
 - Toilet Room Renovations and Plumbing Fixture/Equipment Replacement

Total Potential Estimate of Option C – 155 Million



| CONCEPT A OPTION | CONCEPT B OPTION | CONCEPT C OPTION | | | |
|--|---|---|--|--|--|
| Re-purposing of South | Re-purposing of South | Basic Needs Package | | | |
| Keller IS to a CTE Facility | Keller IS to a CTE Facility | New Facilities for CTE Center, | | | |
| Concept with Feeder | Concept with Feeder | Elementary School campus & | | | |
| Pattern Revisions | Pattern Revisions (Modified) | Early Learning Ctr. & Building | | | |
| | | Additions & Improvements | | | |
| POSITIVES | POSITIVES | POSITIVES | | | |
| - Efficient Use of Existing Buildings | - Efficient Use of Existing Buildings | - Addresses Needs in Older Buildings in the District | | | |
| - Promotes more Consistent Feeder Patterns | - Promotes more Consistent Feeder Patterns | - Addresses Enrollment Projections and Facility Needs | | | |
| - Addresses Needs at Several Older Campuses (KHS & BCI) | - Addresses Needs at Several Older Campuses (KHS & BCI) | | | | |
| | - Promotes Most Balanced Enrollment Scenario | | | | |
| NEGATIVES | NEGATIVES | NEGATIVES | | | |
| - High Enrollment Numbers at Indian Springs MS and Keller HS | - Slightly Higher Enrollment Numbers at Parkwood Hill IS & Hillwood MS | - Does not address Feeder Pattern Challenges | | | |
| - Minimal Additional Mileage for Transportation to CTE Center | - Minimal Additional Mileage for Transportation to CTE Center | - This plan does limit the District's ability to accommodate long term enrollment shifts. | | | |
| POTENTIAL ESTIMATES | POTENTIAL ESTIMATES | POTENTIAL ESTIMATES | | | |
| 164 Million | 163 Million | 155 Million | | | |



Anticipated Construction Costs & Impact on Project Estimates –

- Construction Costs are on the rise -
 - A USA Today article on November of 2012 referenced over 2.2 Million Jobs were lost in the Construction Industry between January 2007 to 2012. Many retired or went into other Industries all together.
 - To compete with the energy sector (Gas Drilling), wages in the construction industry will have to rise, which will increase building costs.
 - Hundreds of Million of Dollars in Bond Programs throughout the State of Texas have passed this past year and current K-12 Construction Firms are generating more back log of projects minimizing the amount of competition that will be out there.



Discussion